

Styles that endure, craftsmanship that lasts.

PRODUCT CATALOG 2024





1951 Cabinetry

It's more than just the year we established our business.

Start with 1951 Cabinetry.

Visit 1951Cabinetry.com for more inspiration and detailed information about our products. Share your 1951 Cabinetry plans with your builder or design professional for a room you're sure to love.



The dinner time gathering spot that often doubles as a venue for parties, a serene refuge, a late-night hangout spot, a center for homework, a conference room, and even a playroom for the kids. Is there a room in the house that holds more life than a kitchen? Craft the center of attention in your home by imagining all the wonderful stories it will tell.



A Blank Canvas

Cabinetry is your canvas. The foundation for a beautiful kitchen. Modern? Transitional? Classic? Try various shades and styles.



Nailing The Look You'll Love

Collect images, room pics, and color swatches that catch your attention. You'll see similarities that will start your journey.



Form & Function

Beyond physical elements, think through how you'll use your space. Consider storage, food prep, children, and entertaining. Focus on functionality.



Fulfill Your Wish List

It's smart to add elements now that will add workspace and storage. They'll hold their value, and your attention!



Creating Your Dream Home Starts Here

When you work with 1951 Cabinetry, you benefit from over 70 years of experience. Designed to last and assembled with care, our cabinetry offers timeless relevant style and unmatched quality you can believe in.



Let's get started...



Table of Contents

4 What's New & Trending

8 Modern Styles

Canyon

Belcourt

Lubbock Denver

Barren

16 Transitional Styles

Durango Oxridge

Abilene Cooper

Carson Boerne

24 Classic Styles Elderidge

Clayton Bandera

29 Cabinetry for Every Room

Other Spaces Finishing Touches 38 Details Make the Difference

44 An Inside Look

Features Construction Materials

48 Door Details

Presenting fresh new stain finishes.

Inspired by nature.

Introducing our latest cabinet finishes—a testament to our timeless craftsmanship and enduring style. Adding to our collection of Maple finishes, Almond is a neutral-tone, medium natural wood stain that is a modern twist on the beloved classics. The beautiful color variation in the fine, smooth, even texture of the wood adds elegant dimension to modern home designs. Conversely, known for its varying hues and textures, our lineup of Cherry finishes is expanding with the addition of Clove. Cherry Clove is a neutral-tone rich, medium stain that adds charm and dimension to any space. Both finishes beautifully complement and pair well with many of our tried-and-true Maple, Cherry, Painted and Duraform finishes.

NEW FINISHES





Maple Almond

Cherry Clove







Trend Watch

WARM BROWN

Cabinets serve as the focal point in any kitchen, and warm brown cabinets, being both timeless and currently fashionable, hold a distinct allure. They exhibit well and offer a neutral backdrop, making warm brown a versatile choice that can be styled to achieve an inviting modern, country, chic, or rustic look depending on the accompanying elements.



NEW! Slim Shaker Door





Belcourt Slab Belcourt 5-Piece





Unveiling Belcourt.

Tailored Minimalism

Belcourt, a stylish and versatile choice for homeowners seeking a modern yet approachable design for their kitchen or other living spaces. Our take on slim shaker, these cabinets are a chic rendition of classic shaker design. Known for clean lines and a streamlined slender profile. The new Belcourt collection's minimalist appearance is simple, practical, and has enduring appeal.

Modern

Simple, elegant, and on-trend

The modern cabinetry's clean and sleek lines effortlessly radiate chic sophistication. This minimalist design serves as an ideal foundation to explore and embrace urban aesthetics. Whether you opt to incorporate industrial elements or embrace a more modern farmhouse vibe, our Shaker-style door front options introduce simple, craftsman-like details to your modern home, cultivating a warm and inviting ambiance.





Simplicity Is Key

Modern design is characterized by limited embellishments. Favoring open spaces, sharp angles, and exudes strong architectural energy.

Bold Finishes

Opting for painted cabinetry in whites and grays can be a refreshing and airy choice. Adding a second color—like mist or sage—is a modern trend.

Natural Wood Tones

Natural wood can add dimension to a design, and is often a key element as an accent or the lead.

Crisp, Clean Lines

Unadorned is Chic

Allow the natural allure of the elements to take center stage. Accessorize strategically to highlight the details.

Architectural Impact

Stacked cabinets create a strong architectural presence, and crown moldings are typically simpler, or omitted altogether.

Showcase Specialty Pieces

For a modern kitchen, incorporate glass doors or open shelves. Cabinet doors with mullioned frames can introduce a charming touch to a modern





Canyon

Elite Series

Enhanced by broad Mission-style framing, Canyon's profile adds depth and an elevated, yet inviting, aesthetic to any room. A master of versatility, effortlessly craft a metropolitan masterpiece or a country farmhouse with Canyon as the focal point.

Features

Construction

Mortise and tenon Recessed panel

Door Details

Full overlay

Drawer Front

Slab Five-piece

Species

Maple Painted Cherry

Textured Duraform

Hardware

Required







Belcourt

Premium Series

With its sleek slim shaker framing, Belcourt's profile introduces depth and an elevated, yet inviting, appearance to any room. A versatile choice, effortlessly design a modern space with Belcourt.

Features

ConstructionMitered Recessed Panel

Door Details

Full overlay

Drawer Front

Slab

Five-piece

Species

Maple

Painted Cherry

Hardware

t Required





Denver

Prime Series

A sophisticated, traditional shaker-style, Denver creates stately grace in a formal room or can feel comfortably casual in a more relaxed space. Its linear design is the perfect mix of form and function.

Features

Construction

Mortise and tenon Recessed panel

Door Details

Full overlay

Drawer Front

Slab Five-piece

Species

Maple Painted Cherry

Duraform

Hardware Required



Lubbock

Premium Series

Lubbock's smooth, exceptionally minimalistic design feels opulent and refined. A beautiful choice sure to complement a modern living space perfectly. Flawlessly polished painted finishes, and rich wood grains of cherry and maple finishes, makes this the perfect choice for Euro-style designs.

Features

ConstructionSpeciesSlab panelMaple
PaintedDoor DetailsCherryFull overlayDuraform

Drawer FrontSlab
Hardware
Required







Barren

Choice Series

Barren's clean lines and classic look as a partial overlay door makes it a popular choice. No matter your style, easily create a spacious and airy feel with its versatile and simple construction.

Features

Construction

Mortise and tenon Recessed panel

Door Details

Partial overlay

Drawer Front


Slab

Species

Maple Painted Duraform

Hardware

Recommended



Transitional

Unlock the possibilities.

A blend of traditional and modern design styles, you can have it all in a transitional space. Perfect for those looking to elevate their homes to feel classic yet current. Transitional style lets you, be you. Can't decide on one cabinet finish? Choose more than one for a two or tri-tone design. Play with color and decorative accessories to curate the dwelling of your dreams.





You Can Have It All

Transitional design is the balanced blend that seamlessly adapts, harmonizes, and pulls together pieces from various styles. Allowing you to curate a distinctive and personalized look that is uniquely yours.

Tailored Features

Intricate woodworking such as beveling, mitered corners, and routing are subtle yet unmistakable.

Understated and Tasteful

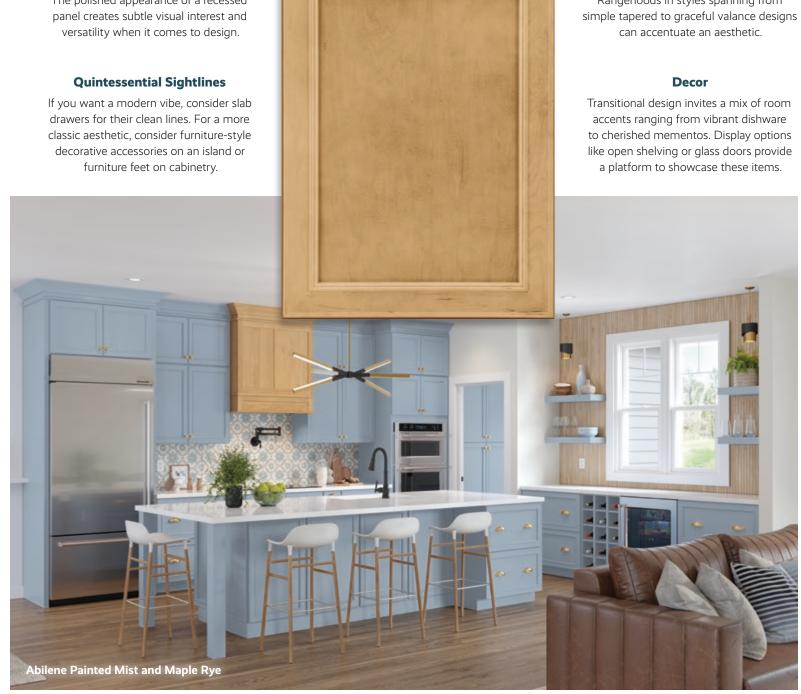
The polished appearance of a recessed versatility when it comes to design.

Finish Pairings

Pairing wood stains and paint hues can define zones within a space. Two tone designs can also be used to create delicate drama.

Accentuate Your Look

Rangehoods in styles spanning from





Durango

Elite Series

Beauty is in the details of the Durango collection. The subdued ornate design is created through layered edging and grooved lines producing a refreshed version of the classics. Durango is a multifaceted choice bringing an enduring posh aesthetic.

Features

Construction

Species

Mitered Recessed panel Maple Painted Cherry

Door DetailsFull overlay

Hardware Required

Drawer Front

Five-piece







Oxridge

Premium Series

A unique twist on Shaker style, Oxridge is a minimalistic choice for those who lean more modern in their transitional style. The updated profile features mitered corners and beveled tiers framing the recessed panel. The perfect framework for creating your dream home.

Features

Construction

Species

Mitered Recessed panel Maple Painted

Door Details

Hardware

Full overlay

Required

Drawer Front

Slab Five-piece



Abilene

Premium Series

Abilene embodies luxury through the harmonious combination of rhythmic lines and an intricately detailed frame. Meticulous woodworking and deliberate design establish a more ornate tone that seamlessly aligns with your creative vision.

Features

Construction

Mitered Recessed panel

Door Details

Full overlay

Drawer Front

Slab Five-piece

Species

Maple
Painted
Cherry
Duraform

Hardware

Required







Cooper

Prime Series

A refreshing, eye-catching design with clean lines and a dash of sophistication. Cooper's slim profile features beading that borders the interior of Shaker-style doors. Cooper stands out for its appealing contours, and captivating luxe detailing.

Features

Construction

Mortise and tenon Recessed panel

Maple Painted

Species

Door Details

Full overlay

Hardware Required

Drawer Front

Slab

Five-piece



Carson

Choice Series

Carson seamlessly balances the appearance of a painted finish with the unique layered tiers of woodworking and precise mitered corners. Its multi-dimensional construction and intricate detailing give Carson a wide-ranging appeal that transforms with each distinct design.

Features

ConstructionMitered

Slab

Recessed panel

Five-piece

Drawer Front

Door DetailsPartial overlay

SpeciesDuraform

Hardware

Recommended







Boerne

Base Series

Boerne embodies beauty with an emphasis on affordability without sacrificing quality. Captivating lines meet inviting wood stains, enhanced by meticulous craftsmanship. Boerne encompasses excellence, style, and value, making it a savvy and thoughtful design choice.

Features

Construction

Mortise and tenon Recessed panel

Door Details

Partial overlay

Drawer Front

Decorative Slab

Species

Hardwood

Hardware

Recommended


23

Diaweiii

Classic

Create a refined and elegant space.

Characterized by embellishments, layering and precise detailing, classic cabinetry emphasizes the aesthetic of artisan woodworking. Classic style can transform a space into a warm and intimate setting, boosting the look of your home. It feels fine, sophisticated, and beautifully compliments antique furniture and accessories. With more elegant enhancements, it has the power to evoke a mood of dignified refinement or an ambiance of distinguished luxury.





Timeless

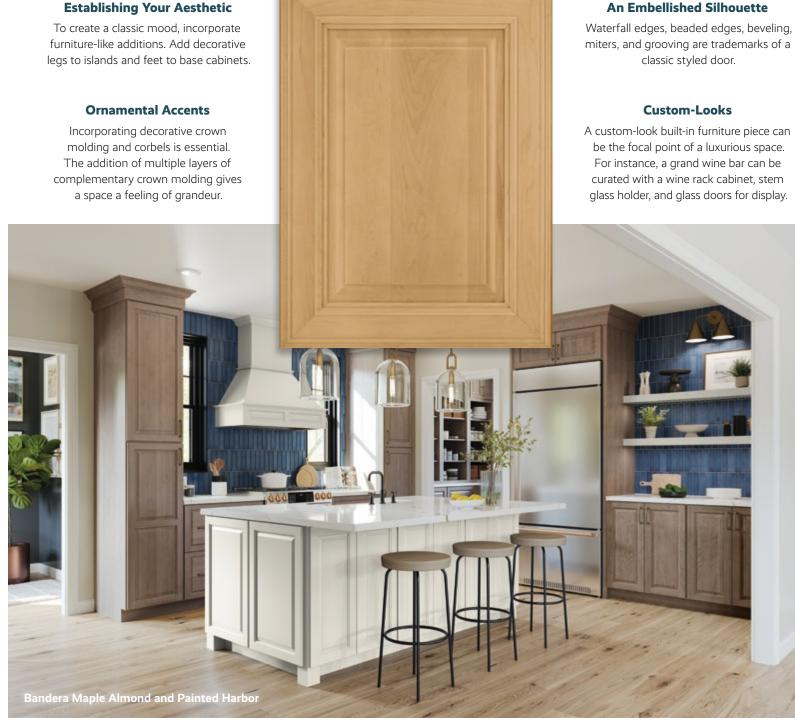
Classic style exudes refined extravagance. It starts with intricately sculpted cabinet doors and drawer fronts. Continuing with a carefully selected palette of accents to complete the look.

Personal Touches

Showcase your cherished keepsakes in glass cabinets or on open shelves. Infusing character into the classic aesthetic.

Stains & Paints

Natural wood stains are a prime choice for classic design, yet painted finishes are an attractive alternative.





Elderidge

Elite Series

Elderidge embodies classic style through its intricate architecture and finely detailed furniture elements. The multi-tiered woodworking, edged by beveled corners forms a charming picture-frame effect around the striking raised center panel. This luxurious aesthetic elevates any room to a timeless high style.

Features

ConstructionSpeciesMiteredMapleRaised panelPaintedCherry

Door Details

Full overlay **Hardware** Required

Drawer Front

Five-piece







Clayton

Premium Series

Clayton makes a dignified style statement, exuding opulence and a warm, welcoming ambiance. The ornate, multi-tiered silhouette showcases meticulous beveling and fine woodworking. Resulting in an alluring interplay of light and shadow that enhances depth and dimension.

Features

Construction

Mortise and tenon Raised panel

Door Details

Full overlay

Drawer Front

Decorative Slab Five-piece

Species

Maple Painted Cherry

Hardware

Required

27





Bandera

Bandera distinguishes itself through the artful combination of a multi-tiered door and the minimalist design of a slab door front. Sharp angles of the raised-panel door are complemented by luxe crafted wood trim bordering subtle framing. The Bandera collection is versatile and lends itself to a distinctive aesthetic.

Features

Construction Mortise and tenon

Maple Painted

Door Details

Raised panel

Hardware Required

Species

Full overlay

Drawer Front

Five-piece

Cabinetry for every room.

Cabinetry is the secret to a welcoming, personalized, and functional home.

Looking to create an office space that inspires productivity? Incorporating cabinetry offers functional built-in storage solutions, ensuring organization in a personalized workspace. Enhance your entryway with elements that make hospitality seamless. In the laundry room, well-design cabinetry brings everything together. Simplifying the messiest tasks. A storage-smart drop zone allows you to leave the day behind in style.













Imagine the possibilities.















Personalized oasis.









A wellness retreat, a sanctuary, tranquil refuge.

A bathroom is the small space that offers very big possibilities.

Cabinetry lets you transform the bathroom into an oasis of your own design. As the centerpiece of your dream bath, your vanity crafts a unique expression of personal style; and smart cabinetry choices optimize storage. Enhance the aesthetic appeal of your bathrooms with 1951 Cabinetry.

Cabinets lay the foundation, finishing touches refine the look.







Grand Openings

Which frames your kitchenware best?

Glass doors create a light and airy feeling of spaciousness, while providing a showcase for your unique style. There's a perfect door for every kitchen.









Polished Chrome

Satin Nickel

Weathered Nickel

Modern Brushed Gold







Brushed Copper

Verona Bronze

Matte Black

Limitless Options in the Palm of Your Hand

More than a finishing touch

A shape, a contour, a sheen. Handles, pulls, and knobs are the smallest details that pack a punch.

Complement a look, or add a spark of surprise.

Crown molding makes a distinguished impression

Reach New Heights

Complete your cabinetry with a matching style of molding or a stack of complementary styles. This not only adds height to the room, but also elevates the design.



Details make the difference

10 tips to accentuate your design.

From modifications to decorative accents, 1951 Cabinetry offers incredible value allowing you to design the home of your dreams. Personalize your kitchen for a custom feel, unique touches add convenience and beauty.

on Turn up the color

Multi-tonal spaces are gaining popularity, offering opportunities to blend various colors or finishes for a distinctive and personalized appearance.

Show off your style

Glass door inserts let you display your favorite treasures and add a light airiness to the room.

oz Create your niche

A drawer base cabinet and staggered upper cabinet depths form an attractive nook with lots of storage built in.

High priority storage

An increased-depth cabinet over the fridge means more accessible space and provides a built in look.

Spotlight the range

A stylish range hood completes your design—the centerpiece of a great kitchen.

Stylize every surface

Use decorative doors to finish off a run of cabinets with a furniture look.

GATION Crowning glory

Crown molding is the detail that transforms blank space to finished perfection.

Just-right light


With light rail molding, the under-cabinet task lighting you love stays out of sight.

Beautifully furnished

Decorative legs on islands and other furniture-like details are elegant designer elements.

Hardware magic

Like jewelry for your cabinets, the choice of hardware can take a design in many directions.





Make your kitchen work for you with smart organization solutions.

Maximize counter and drawer space expanding your work and storage areas with functional additions. With everything in easy reach and neatly organized, tasks of your day to day life will be a breeze.

Kitchen Essentials

Deep Roll Out Trays

No more searching around in the back of the cabinet.

- Pull Out Wastebasket
 The easy way to keep trash out of sight.
- Roll Out Tray Divider
 Smart storage for bakeware and trays.
- Spice Organizer
 The secret ingredient in cooking convenience.
- Base Pantry Pull Out Adjustable shelves accommodate all your cooking must-haves.
- Orawer with Peg dish organizer and scalloped slide-out shelf Includes adjustable pegs to handle different dish sizes.
















Kitchen Essentials Continued

Blind Corner KitsConvenient access to confined corners.

Adjustable Drawer Divider Segment and arrange drawers efficiently.

Base Mixer Lift
Easily access bulky mixers while maintaining a clutter-free space











Cabinet Standard Features



These features are found on all series.



- o1 3/4" X 15/8" Hardwood Face Frame
- Captured Back Construction

Construction options

add lasting value

- 03 ½" Thick Engineered Wood Cabinet Sides

An Inside Look

At 1951 Cabinetry, quality is a standard feature. Our simplified series empowers you to select the ideal combination of features and options tailored to your needs and budget. Refer to the diagram on the left to explore cabinet features. Be confident in the knowledge that our warranty encompasses all cabinets and accessories, safeguarding against defects in materials and workmanship.

- Adjustable Hidden Hinges
- os Adjustable Shelves
- 66 Hardwood Hanging Rail

Full Extension Glides CushionClose®

No more noisy slamming doors, drawers and roll-outs. Cushion close technology provides smooth and quiet operation.

All Plywood Construction

This upgraded construction for cabinet sides, shelves, cabinet backs, toe kicks and hanging rails is the ultimate choice in durability and stability.

Now it's easy to reach all the way to the back of a 21-inch drawer. Glides handle the weight of heavy loads and slide with ease.

Furniture End Construction

For cabinets with exposed ends, this flush look uses 3/4" thick plywood with matching wood veneer to give cabinets the finished look of fine furniture.

Construction


With classic styles that transcend trends and quality products at multiple price points, 1951 Cabinetry gives you a widest range of style choices, as well as upgrade options and smart features.

Series Features

- 21" Deep Drawers, ½" Thick Engineered Wood
- Side-Mounted Drawer Glides
- 3/4" Thick Shelving
- Adjustable Shelves

Series Options

- 21" Deep, 5%" Thick Premium Dovetail Hardwood Drawers with Full-Extension Cushion Close Hidden Glides.
- CushionClose® Hinges
- Full Depth Shelves
- Furniture Ends Construction
- Plywood Ends Construction
- All Plywood Construction
- Matching Interior



It's a delightful reality of nature: no two pieces of wood are precisely identical.

It's crucial to comprehend what to anticipate. Even wood sourced from the same tree exhibits variations, adding to the beauty and individuality of exquisite cabinetry.

Natural Factors

The following characteristics are natural and are not considered defects:

- Naturally occurring color, grain, and texture differences
- Color deviations, even within the same section of wood
- Differences between open and closed-grain areas
- Visible mineral streaks

Just as wood naturally expands and contracts, so do door joints. Periodically, you may see hairline cracks in the finish surface at the joints. These are normal and do not affect the integrity of the door.



Care & Cleaning

Your cabinetry is extremely resistant to stains and surface damage that can be caused by common household items. However, to further protect the original factory finish:


- Wipe up spills immediately using a clean cloth and
- Dust your cabinets periodically using a soft, slightly dampened, lint-free cloth
- Read all cabinet care guidelines and cleaning product instructions carefully

Environmental Factors

Cabinetry added at a later date may not match the original cabinets installed and samples may no longer have a true color representation. This may be due to:

- Exposure to sunlight, smoke, and chemicals
- Change in door samples or displays due to age

Because of environmental factors, 1951 Cabinetry is not responsible for texture differences or color and wood grain variations in materials used in your cabinets.







The Materials

Cherry

Cherry is a closed-grain hardwood with varying textures, known for its warmth and distinctive curly figures and pin knots. Its natural color includes white, green, and gray, to a deep reddish-brown. As cherry wood ages over time, it begins to darken, bringing out all the unique qualities and grains.

Maple

Maple is an extremely hard wood with a fine, even texture. Color can be light to cream-colored. Its uniform straight grain may show wavy, bird's eye, or burl graining. Popular for its durability and luster

Duraform

Duraform uses advanced manufacturing to bond foils and coatings to mediumdensity fiberboard, high-density fiberboard, and similar materials for exceptional stability, consistency, and durability.


Painted

Painted finishes combine hardwoods and engineered materials for stability, consistency, and durability, with minimal grain visibility. Joint lines may appear due to the wood's natural expansion and contraction.

Hardwood

Hardwoods include dense-structured maple, oak, birch, cherry, hickory, poplar, and ash. Color ranges from light blonde to dark reddish-brown. Variations of graining, color, and mineral streaks are natural.





	Elderidge	Durango	Canyon	Canyon	Clayton	Clayton	Oxridge	Oxridge	Abilene	Abilene	Belcourt	Belcourt	Lubbock	Bandera	Bandera	Cooper	Cooper	Denver	Denver	Carson	Carson	Barren	Boerne
Door Styles																							
Overlay	Full Overlay	Full Overlay	Full Overlay	Full Overlay	Full Overlay	Full Overlay	Full Overlay	Full Overlay	Full Overlay	Full Overlay	Full Overlay	Full Overlay	Full Overlay	Full Overlay	Full Overlay	Full Overlay	Full Overlay	Full Overlay	Full Overlay	Partial Overlay	Partial Overlay	Partial Overlay	Partial Overlay
Insert Panel	Raised	Recessed	Recessed	Recessed	Raised	Raised	Recessed	Recessed	Recessed	Recessed	Recessed	Recessed	Slab	Raised	Raised	Recessed	Recessed	Recessed	Recessed	Recessed	Recessed	Recessed	Recessed
Drawer Front	5-Piece	5-Piece	5-Piece	Slab	5-Piece	Decorative Slab	5-Piece	Slab	5-Piece	Slab	5-Piece	Slab	Slab	5-Piece	Slab	5-Piece	Slab	5-Piece	Slab	5-Piece	Slab	Slab	Decorative Slab
Species + Finishes	Rye	Rye	Rye	Rye	Rye	Rye	Rye	Rye	Rye	Rye	Rye	Rye	Rye	Rye	Rye	Rye	Rye	Rye	Rye			Rye	
rinishes	Latte	Latte	Latte	Latte	Latte	Latte	Almond	Latte	Latte	Latte	Latte	Almond	Latte	Latte	Latte	Latte	Latte	Latte	Almond Latte			Almond	
MAPL	Cognac	Cognac	Cognac	Cognac	Cognac	Cognac	Cognac	Cognac	Cognac	Cognac	Cognac	Cognac	Cognac	Cognac	Cognac	Cognac	Cognac	Cognac	Cognac			Cognac	
	Truffle	Truffle	Truffle	Truffle	Truffle	Truffle	Truffle	Truffle	Truffle	Truffle	Truffle	Truffle	Truffle	Truffle	Truffle	Truffle	Truffle	Truffle	Truffle			Truffle	
	Slate	Slate	Slate	Slate	Slate	Slate	Slate	Slate	Slate	Slate	Slate	Slate	Slate	Slate	Slate	Slate	Slate	Slate	Slate			Slate	
RRY	Amber Clove	Amber	Amber	Amber	Amber Clove	Amber			Amber	Amber	Amber	Amber	Amber Clove					Amber Clove	Amber				
35	Slate	Slate	Slate	Slate	Slate	Slate			Slate	Slate	Slate	Slate	Slate					Slate	Slate				
	Linen	Linen	Linen	Linen	Linen	Linen	Linen	Linen	Linen	Linen	Linen	Linen	Linen	Linen	Linen	Linen	Linen	Linen	Linen			Linen	
	Pewter Glaze	Pewter Glaze			Pewter Glaze	Pewter Glaze	Pewter Glaze	Pewter Glaze	Pewter Glaze	Pewter Glaze				Pewter Glaze	Pewter Glaze	Pewter Glaze	Pewter Glaze						
	Vanilla	Vanilla	Vanilla	Vanilla	Vanilla	Vanilla	Vanilla	Vanilla	Vanilla	Vanilla	Vanilla	Vanilla	Vanilla	Vanilla	Vanilla	Vanilla	Vanilla	Vanilla	Vanilla			Vanilla	
	Biscotti Glaze Harbor	Biscotti Glaze	Harber	Harbor	Biscotti Glaze Harbor	Biscotti Glaze Harbor	Biscotti Glaze	Biscotti Glaze Harbor	Biscotti Glaze	Biscotti Glaze Harbor	Harbar	Harbar	Havhav	Biscotti Glaze Harbor	Biscotti Glaze Harbor	Biscotti Glaze Harbor	Biscotti Glaze Harbor	Harbor	Havbay			Harbor	
÷G	Ember Glaze	Harbor Ember Glaze	патрог	панон	Ember Glaze	Ember Glaze	Ember Glaze	Ember Glaze	Ember Glaze	Ember Glaze	пагрог	пани	пагрог	Ember Glaze	Ember Glaze	Ember Glaze	Ember Glaze	Пагрог	Harbor			naiboi	
PAINT	Stone	Stone	Stone	Stone	Stone	Stone	Stone	Stone	Stone	Stone	Stone	Stone	Stone	Stone	Stone	Stone	Stone	Stone	Stone			Stone	
	Boulder	Boulder	Boulder	Boulder	Boulder	Boulder	Boulder	Boulder	Boulder	Boulder	Boulder	Boulder	Boulder	Boulder	Boulder	Boulder	Boulder	Boulder	Boulder			Boulder	
	Sage	Sage	Sage	Sage	Sage	Sage	Sage	Sage	Sage	Sage	Sage	Sage	Sage	Sage	Sage	Sage	Sage	Sage	Sage			Sage	
	Mist	Mist	Mist	Mist	Mist	Mist	Mist	Mist	Mist	Mist	Mist	Mist	Mist	Mist	Mist	Mist	Mist	Mist	Mist			Mist	
	Black	Navy Black	Navy Black	Black	Navy Black	Navy Black	Navy Black	Navy Black	Navy Black	Black	Navy Black	Navy Black	Navy Black	Black	Navy Black	Navy Black	Navy Black	Navy Black	Navy Black			Navy Black	
									Linen	Linen								Linen	Linen	Linen	Linen	Linen	
									Harbor	Harbor								Harbor	Harbor	Harbor	Harbor	Harbor	
FORM*									Stone	Stone								Stone	Stone	Stone	Stone	Stone	
*Painted finishes			120000000000000000000000000000000000000						Espresso	Espresso			Espresso					Espresso	Espresso	Espresso	Espresso	Espresso	
features an engineered wood center panel for a superior finish. Select			Drift										Drift										
doors feature all MDF Construction.													Beendermon										Dure
**Duraform: Breeze cabinet exterior is																							Truffle
finished in Linen; Drift cabinet exterior is																							
finished in Harbor																							
Series	Elite				Premiu	m								Prime						Choice			Base



P.O. Box 1980 Winchester, Virginia 22604 www.1951Cabinetry.com ©2024 American Woodmark Corporation 51 PROD CATALOG 3-24